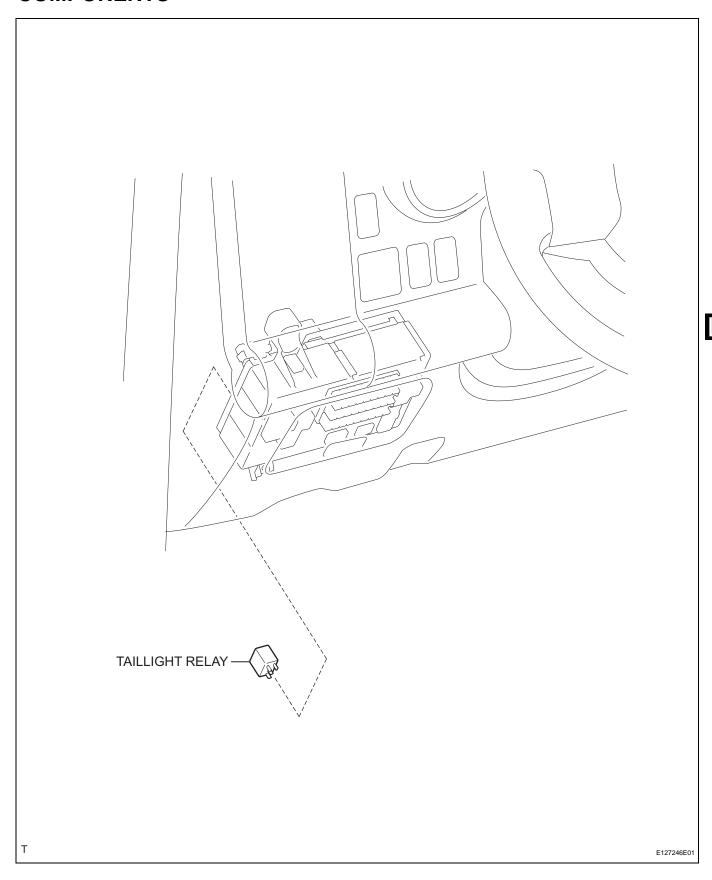
TAILLIGHT RELAY

COMPONENTS

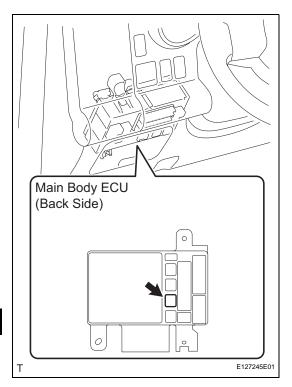


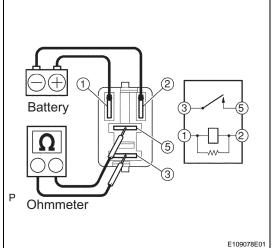
REMOVAL

1. DISCONNECT CABLE FROM NEGATIVE BATTERY TERMINAL

2. REMOVE TAILLIGHT RELAY

(a) Remove the taillight relay from the main body ECU.





INSPECTION

1. INSPECT TAILLIGHT RELAY

- (a) Check the resistance.
 - (1) Using an ohmmeter, measure the resistance between the terminals.

Standard Resistance

Tester Connection	Specified Condition
3 - 5	10 kΩ or higher
3 - 5	Below 1 Ω (Battery voltage applied to terminals 1 and 2)

If result is not as specified, replace the taillight relay.